

Arizona Advisory Council on Indian Health Care (AACIHC) Training Schedule

The AACIHC's Health Education team and the COVID-19 Health Disparities grant team holds virtual training sessions for:

- 1) Community members seeking to learn more about health topics, such as managing chronic diseases, health and wellness (e.g. nutrition and exercise), navigating the healthcare system, health insurance, and general health literacy topics (e.g. how vaccines work, what are viruses and how do they transmit from person-to-person, what is Personal Protective Equipment and how can you use it in your daily life?) etc.
- 2) Health care providers serving the American Indian and Alaska Native (AI/AN) community.

All training sessions are held via ZOOM.

Zoom is a web-based meeting platform. To participate in a training session, community members and providers alike, must click on the registration link, and register in advance.

Zoom training reminders are emailed via AACIHC email alert 1 week, 1 day, and 1 hour ahead of the scheduled training session. The training schedule is subject to change and participants will be notified of any changes.

A brief Zoom tutorial is at the bottom of the training schedule: **Zoom Tutorial**

- Registering for a Zoom Meeting/Webinar
- Joining a Zoom Meeting/Webinar
- Audio Options

CHR Programs:

We can do **1:1 trainings** with your team and program. To request and set up a date/time please email <u>alison.lovell@aacihc.az.gov</u>. For additional information go <u>here</u>.

Trainings on this Summer's schedule include:		
For Health Care Providers and Billers:	For Community Members:	
 CHR Billing – Claim Form and Coding Basics CHR Billing – Documentation Basics and Provider Registration Data Sovereignty The "Four Walls" and Billing Combatting Vaccine Hesitancy Long COVID: Provider Edition Third Party Billing 101 Epidemiology 101 	 Traveling Safely During a Pandemic or Outbreak of Infectious Illness Viruses 101 Long COVID: Community Members Edition Medicaid Health Insurance Options for American Indians and Alaskan Natives: Managed Care and Fee-for-Service System Navigation 	



- Medicaid Health Insurance Options for American Indians and Alaskan Natives: Managed Care and Feefor-Service System Navigation
- Health Insurance Marketplace: Private Insurance, Medicaid and Medicare Options
- Viruses: What's with all the Variants?
- Mask Wearing 101
- Chain of Infection
- Flu Vaccine 101
- COVID Vaccine 101

- Health Insurance Marketplace: Private Insurance, Medicaid and Medicare Options
- Viruses: What's with all the Variants?
- Mask Wearing 101
- Chain of Infection
- Flu Vaccine 101
- COVID Vaccine 101

	Virtual Training Schedule	
	June Schedule	
Tuesday 6/4/2024 10:00-11:00 am <u>Zoom</u> <u>Registration</u> <u>Link</u>	Data Sovereignty This training session discusses Indigenous Data Sovereignty, what it is and why it is important. It explores insights into the historical and contemporary significance of Indigenous communities' rights over their data within our state's unique context. Learn why state agencies should prioritize data sharing to foster collaboration with Tribes and Indigenous partners, ensuring that tribal partners have equitable access to critical information.	For Providers and Anyone Working with Data
Thursday 6/6/2024 9:00-10:00 am Zoom Registration Link	CHR Billing – Claim Form and Coding Basics An introductory course on billing codes, number of units permitted per month, how to fill out certain "tricky" claim form fields, and reimbursement rates. This training is specifically for CHR programs new to Medicaid billing.	For Health Care Providers, Billers and Administrative Personnel of IHS/638 facilities
Thursday 6/6/2024 10:00-11:00 am Zoom Registration Link	Traveling Safely During a Pandemic or Outbreaks of Respiratory Illness Traveling during a pandemic (or any outbreak of respiratory illness) presents a host of challenges. How can you reduce your chances of coming into contact with a contagious illness, when you are surrounded by people in often crowded, enclosed spaces? How can you use personal protective equipment (PPE) available to the public to protect yourself? What can you do to reduce your odds of spreading the illness?	For Community Members, Community Health Representatives, and Any Health Care Provider Interested
Tuesday 6/11/2024 10:00-11:00 am Zoom Registration Link	The "Four Walls" and Billing The "Four Walls" of an IHS/638 clinic refer to the physical building that the clinic operates within. Where a service is provided can have implications on whether or not an IHS/638 provider can bill at the All Inclusive Rate (AIR) or the Fee for Service (FFS) rate. These billing implications stem from the CMS interpretation of section 1905(a)(8) of the Social Security Act, in 42 CFR 440.90, which specifies that "clinic services" do not include any services delivered outside of the "four	For Health Care Providers, Billers and Administrative Personnel of IHS/638 facilities



	walls" of the clinic, except if services are provided to a homeless individual.	
	This training covers what the "Four Walls" are, how they apply to billing scenarios and different provider types, the extension of the grace period for the "Four Walls", and allows an open question	
	and answer time frame for providers.	
Thursday	CHR Billing – Documentation Basics and Provider	For Health Care
6/13/2024	Registration	Providers, Billers
9:00-10:00 am	An introductory course on what documentation and records you	and Administrative
Zoom Designations	should keep on hand regarding CHR visits, and how to get ready	Personnel of
Registration Link	to register with AHCCCS as the CH provider type. This is for	IHS/638 facilities
Link	CHR programs new to Medicaid billing.	
Thursday	Combatting Vaccine Hesitancy – Part 1	For All Providers
6/13/2024	This training identifies methods for engaging Tribal communities	and Interested
10:00-11:00 am	and Tribal stakeholders in the identification of primary causes for	Community
Zoom	vaccine hesitancy and addresses head-on the distrust of	Members
Registration	mainstream sources of information, that can occur in populations	
<u>Link</u>	who have suffered historical trauma. This training will point to	
	several examples of educational materials designed for indigenous communities that address the concerns of Tribal community	
	members head on, regarding vaccinations. It also explains	
	important points to hit when engaging with members of the	
	community, such as the need to explain the: (1) benefits of	
	vaccines and potential risks of not vaccinating, while taking	
	historical trauma and mistrust into account; (2) importance of	
	vaccines in public health and in protecting Tribal communities as a	
	whole; (3) common myths and misconceptions about vaccines,	
	while effectively responding with culturally sensitive and accurate,	
	data-driven information; and (4) how to evaluate reliable sources of information.	
Tuesday	Long COVID Updates – Part 1 – What is Long COVID?	For Community
6/18/2024	This training covers what Long COVID is, and the fact that the	Members and
10:00-11:00 am	term "Long COVID" is perhaps a misnomer. Long COVID is, at	Providers, like
Zoom	its root, post-viral infectious syndrome, which is not a new	Community Health
Registration Link	syndrome.	Representatives, Nurses, Physicians,
	This training will cover what this is, how it happens, how viruses	etc.
	are theorized to cause it, how it can be identified, and how	
	treatment can begin. This will also cover what are common signs	
	and symptoms, and how to self-advocate for yourself or your	
	family, if you suspect they have Long COVID. It will also cover	
	what you, as a community member, can do to reduce you and your family's odds of winding up with one of the conditions categorized	
	under the "Long COVID" umbrella.	
TDI I	I COMP II I A D 12 D II II II C II I	F C '
Thursday	Long COVID Updates – Part 2 (Public Health Considerations) This training covers what Long COVID is and the fact that the	For Community
6/20/2024 10:00-11:00 am	This training covers what Long COVID is, and the fact that the	Members and Providers, like
10:00-11:00 am	term "Long COVID" is perhaps a misnomer. Long COVID is, at	rioviders, like



Zoom Registration Link	its root, post-viral infectious syndrome, which is not a new syndrome. This training will cover what this is, how it happens, how viruses are theorized to cause it, how it can be identified, and how treatment can begin. As healthcare providers our time with patients is often limited. This will cover what signs and symptoms to be on the lookout for when talking with patients, so as to help you better identify cases of this within the community. It will also cover how to best link patients with the proper resources to help them regain their health, while providing context on the patient's (often long and frustrating) journey for answers.	Community Health Representatives, Nurses, Physicians, etc.
Monday 6/24/2024 9:00-10:00 am <u>Zoom</u> <u>Registration</u> Link	CHR Billing – Documentation Basics and Provider Registration An introductory course on what documentation and records you should keep on hand regarding CHR visits, and how to get ready to register with AHCCCS as the CH provider type. This is for CHR programs new to Medicaid billing.	For Health Care Providers, Billers and Administrative Personnel of IHS/638 facilities
Thursday 6/27/2024 9:00-10:00 am Zoom Registration Link	CHR Billing – Claim Form and Coding Basics An introductory course on billing codes, number of units permitted per month, how to fill out certain "tricky" claim form fields, and reimbursement rates for CHR programs new to Medicaid billing.	For Health Care Providers, Billers and Administrative Personnel of IHS/638 facilities
Thursday 6/27/2024 10:00-11:00 am Zoom Registration Link	Third Party Billing 101 (Part 1) Third party billing is often a confusing process for providers and billers alike. This training covers what is Third Party Liability (TPL), how to identify it, and what to do with healthcare claims when TPL is identified.	For Health Care Providers, Billers and Administrative Personnel of IHS/638 facilities
	July Schedule	
Tuesday 7/9/2024 10:00-11:00 am Zoom Registration Link	Third Party Billing 101 (Part 2) This training is part 2 of our TPL series, and reviews what is Third Party Liability (TPL), how to identify it, and what to do with healthcare claims when TPL is identified. It then goes deeper into examples of what to do when a member has both Medicaid and Medicare, Medicaid and an employer-sponsored health insurance (HMO, PPO, etc.), and Medicare and an employer-sponsored insurance.	For Health Care Providers, Billers and Administrative Personnel of IHS/638 facilities
Thursday 7/11/2024 10:00-11:00 am Zoom Registration Link	Medicaid Health Insurance Options for American Indians and Alaskan Natives: Managed Care and Fee-for-Service System Navigation Did you know that Medicaid health insurance options work slightly differently for America Indians and Alaska Natives (AI/AN)? Well they do, and most people don't know that they have more options in choosing their health insurance. This training provides information on: (1) Medicaid health insurance options for AI/AN peoples; (2) how health literacy is related to health	For Community Members, All Health Care Providers, Billers and Administrative Personnel of IHS/638 facilities



	insurance choice and use; (3) why it is important to have health insurance, even though I/T/U's are available for American Indians and Alaska Natives to use; (4) the key points of differences between FFS and MCO healthcare models; and (5) what the freedom of choice for AI/AN community members is, and how it applies to FFS and MCO programs.	
Tuesday 7/16/2024 10:00-11:00 am Zoom Registration Link	Epidemiology 101 – Part 1 This training provides a brief introduction to the field of epidemiology, introducing definitions and goals of epidemiology. This will explain how epidemiological principles are applied in the real world for the betterment of public health.	For Providers, like Community Health Representatives, Nurses, Physicians, etc.
Tuesday 7/16/2024 12:00-1:00 pm Zoom Registration Link	Forensic Healthcare in Rural Hospitals Hosted by the American Indian Health – Area Health Education Center (AIH-AHEC) Presenter: Anna Lennox BSN RN FNE SANE-A, SANE/SART Coordinator at Whiteriver Service Unit Emergency Department Description of Topic: An overview of best practices in the ER for treating domestic violence and child abuse victims.	For Providers
Wednesday 7/17/2024 10:00-11:00 am Zoom Registration Link	Data Sovereignty This training session discusses Indigenous Data Sovereignty, what it is and why it is important. It explores insights into the historical and contemporary significance of Indigenous communities' rights over their data within our state's unique context. Learn why state agencies should prioritize data sharing to foster collaboration with Tribes and Indigenous partners, ensuring that tribal partners have equitable access to critical information.	For Providers and Anyone Working with Data
Thursday 7/18/2024 10:00-11:00 am Zoom Registration Link	Viruses: What's with all the Variants? – Part 1 This training provides information on how viruses work and evolve, resulting in variants (different strains of each virus). The training then explains the difference between variants and new virus strains, and provides an easy exercise that can be done with community members (and even healthcare providers) to show how easy it is for variants to develop. The training then links the learned concepts together, to show why preventative measures, such as masking and vaccination, are important to slow the transmission of viruses within communities: because every person who contracts a virus, regardless of whether or not they are symptomatic, becomes a new opportunity for a new variant to develop.	For Providers, like Community Health Representatives, Nurses, Physicians, etc.; Community Members; and any Health Care Provider who provides health education to community members.
Tuesday 7/23/2024 10:00-11:00 am Zoom Registration Link	Mask Wearing 101 Did you know that there are different, legitimate uses for each type of protective face mask? During the pandemic, we would be told one week to wear a face mask, and then the next that there was no need to wear a mask, unless you were immunocompromised or lived with someone who was at high risk of severe illness, and then the next week we would be told to wear a mask, but then the following month that	For Community Members and Health Care Providers (i.e. Community Health Representatives, Nurses, Medical Assistants, etc.), who provide health education to



	no mask was necessary. What we were not told, was why we	community
	should be doing these things, and why instructions would change	members
	week to week, and month to month.	
	This training covers the <i>why behind the "Mask Ask"</i> , the different types of masks (i.e. N95, KN95, cloth masks, surgical masks, etc.), and why some people should wear them and others shouldn't - there are actual, logical immune system-related reasons after all! It shall also cover what community levels of transmission are, and how those affect mask wearing guidance. Use examples shall be provided, along with an opportunity for questions.	
Thursday	<u>Viruses 101</u>	For Community
7/25/2024	This training provides general science information on what a virus	Members and Health
10:00-11:00 am	is, how they replicate, and how they spread from person-to-person,	Care Providers (i.e.
Zoom Registration	and even between animals and people.	Community Health Representatives,
Link Link	During the COVID-19 Pandemic, it became very clear that high school education and even many college tracks failed to provide basic information about viruses. Knowledge of virology is not common sense, and when we don't understand how a virus that can cause severe disease works, it becomes difficult to make informed decisions about how to best protect ourselves and our families against it. This course provides foundational knowledge, so to help and empower individuals, so that they are fully educated when making decisions about things like safety measures and vaccinations.	Nurses, Medical Assistants, etc.), who provide flu vaccine education to patients
Tuesday	Chain of Infection	For Community
7/30/2024	Did you know that the path to contracting a contagious illness is	Members and Health
10:00-11:00 am	not always obvious? This training covers real life examples, such	Care Providers (i.e.
Zoom Designation	as how your family member could get sick from a sneeze on the	Community Health
Registration Link	other side of the room <i>you</i> were in (and they were not in), how you could get sick from touching a coworker's pen, and the danger of	Representatives, Nurses, Medical
Lilik	the bathroom 'soap dispenser'. It covers how to keep you and your	Assistants, etc.),
	family safe, such as by using proper handwashing principles, and	who provide flu
	covers the use of personal protective equipment, like face masks,	vaccine education to
	when community levels of infectious respiratory illnesses are high.	patients
	August Schedule	
Thursday	Combatting Vaccine Hesitancy – Part 2	For All Providers
8/1/2024	This training identifies methods for engaging Tribal communities	and Interested
10:00-11:00 am	and Tribal stakeholders in the identification of primary causes for	Community
Zoom	<u> </u>	
Dogictuotion	vaccine hesitancy and addresses head-on the distrust of	Members
Registration Link	vaccine hesitancy and addresses head-on the distrust of mainstream sources of information, that can occur in populations	
Registration Link	vaccine hesitancy and addresses head-on the distrust of mainstream sources of information, that can occur in populations who have suffered historical trauma. This training will point to	
	vaccine hesitancy and addresses head-on the distrust of mainstream sources of information, that can occur in populations	
	vaccine hesitancy and addresses head-on the distrust of mainstream sources of information, that can occur in populations who have suffered historical trauma. This training will point to several examples of educational materials designed for indigenous communities that address the concerns of Tribal community members head on, regarding vaccinations. It also explains	
	vaccine hesitancy and addresses head-on the distrust of mainstream sources of information, that can occur in populations who have suffered historical trauma. This training will point to several examples of educational materials designed for indigenous communities that address the concerns of Tribal community members head on, regarding vaccinations. It also explains important points to hit when engaging with members of the	
	vaccine hesitancy and addresses head-on the distrust of mainstream sources of information, that can occur in populations who have suffered historical trauma. This training will point to several examples of educational materials designed for indigenous communities that address the concerns of Tribal community members head on, regarding vaccinations. It also explains important points to hit when engaging with members of the community, such as the need to explain the: (1) benefits of	
	vaccine hesitancy and addresses head-on the distrust of mainstream sources of information, that can occur in populations who have suffered historical trauma. This training will point to several examples of educational materials designed for indigenous communities that address the concerns of Tribal community members head on, regarding vaccinations. It also explains important points to hit when engaging with members of the	



	vaccines in public health and in protecting Tribal communities as a	
	whole; (3) common myths and misconceptions about vaccines,	
	while effectively responding with culturally sensitive and accurate,	
	data-driven information; and (4) how to evaluate reliable sources	
	of information.	
Tuesday	Flu Vaccine	For Community
8/6/2024	Everything you ever wanted to know about the flu vaccine.	Members and Health
10:00-11:00 am	What is the flu and how is it different than the common	Care Providers (i.e.
Zoom	cold?	Community Health
Registration	Why is it important to protect yourself against the flu?	Representatives,
<u>Link</u>	How are flu vaccines made?	Nurses, Medical
	How do flu vaccines work with your immune system to	Assistants, etc.),
	protect you?	who provide flu vaccine education to
	Does the flu vaccine protect you against all variants, and if	patients
	not, why it is still important to get? (i.e. reduce severity of	patients
	illness for other variants)	
	What is in the flu vaccine?	
Thursday	COVID Vaccine	For Community
8/8/2024	Everything you ever wanted to know about the COVID vaccine.	Members and Health
10:00-11:00 am	How is COVID different from the common cold and flu?	Care Providers (i.e.
Zoom Registration	Why is it important to protect yourself against COVID?	Community Health
<u>Registration</u> Link	(e.g. because it has the potential to be far worse than a	Representatives, Nurses, Medical
LIIIK	cold and can have long lasting health effects)	Assistants, etc.),
	How are COVID vaccines made? What is a positive state of the sta	who provide flu
	What is mRNA technology and how do they work with	vaccine education to
	your immune system to protect you?	patients
	Does the COVID vaccine protect you against all variants,	patients
	and if not, why it is still important to get? (i.e. reduce	
	severity of illness for other variants)	
Tr. 1	What is in the COVID vaccine? Fig. 101 Pick Pi	F D '1 1'1
Tuesday 8/13/2024	Epidemiology 101 – Part 2	For Providers, like
10:00-11:00 am	This follow-up training provides a brief introduction to the	Community Health
	statistical side of the field of epidemiology. Using these foundations, we can apply them to the goals of epidemiology as	Representatives,
Zoom Registration	they relate to their statistical background. This will be illustrated	Nurses, Physicians,
Link	through the basic calculations and a brief overview of how/when	etc.
Lilik	they are used.	
Tuesday	Engaging Patients In Advance Care Planning Conversations	For Providers
8/13/2024	And The Use Of The Arizona Advance Directives Registry	1 31 1 10 110015
12:00-11:00 pm	Join Arizona Telemedicine Program, Southwest Telehealth	
Zoom	Resource Center and the American Indian Health-Area Health	
Registration	Education Center for a session focusing on how healthcare	
Link	professionals can engage patients in conversations on advance care	
	planning, and how the Arizona Advance Directives Registry can	
	make sure their wishes are recorded and available to all their	
	providers.	
Thursday	Viruses 101	For Community
8/15/2024		Members and Health
10:00-11:00 am		Care Providers (i.e.



Zoom Registration Link	This training provides general science information on what a virus is, how they replicate, and how they spread from person-to-person, and even between animals and people. During the COVID-19 Pandemic, it became very clear that high school education and even many college tracks failed to provide basic information about viruses. Knowledge of virology is not common sense, and when we don't understand how a virus that can cause severe disease works, it becomes difficult to make informed decisions about how to best protect ourselves and our families against it. This course provides foundational knowledge, so to help and empower individuals, so that they are fully educated when making decisions about things like safety measures and vaccinations.	Community Health Representatives, Nurses, Medical Assistants, etc.), who provide flu vaccine education to patients
Tuesday 8/20/2024 10:00-11:00 am Zoom Registration Link	Medicaid Health Insurance Options for American Indians and Alaskan Natives: Managed Care and Fee-for-Service System Navigation With open enrollment coming up, it is important to understand health insurance options. For instance, did you know that Medicaid health insurance options work slightly differently for America Indians and Alaska Natives (AI/AN)? Well they do, and most people don't know that they have more options in choosing their health insurance. This training provides information on: (1) Medicaid health insurance options for AI/AN peoples; (2) how health literacy is related to health insurance choice and use; (3) why it is important to have health insurance, even though I/T/U's are available for American Indians and Alaska Natives to use; (4) the key points of differences between FFS and MCO healthcare models; and (5) what the freedom of choice for AI/AN community members is, and how it applies to FFS and MCO programs.	For Community Members, All Health Care Providers, Billers and Administrative Personnel of IHS/638 facilities
Thursday 8/22/2024 10:00-11:00 am Zoom Registration Link Tuesday 8/27/2024	Health Insurance Marketplace: Private Insurance, Medicaid and Medicare Options With open enrollment coming up, it is important to understand health insurance options. This training covers the Affordable Care Act, private health insurance options, and a high level overview of Medicaid and Medicare. Traveling Safely During a Pandemic or Outbreaks of Respiratory Illness Traveling during a pendemia (or only outbreak of respiratory)	For Community Members, All Health Care Providers, Billers and Administrative Personnel of IHS/638 facilities For Community Members, Community Health
10:00-11:00 am Zoom Registration Link	Traveling during a pandemic (or any outbreak of respiratory illness) presents a host of challenges. How can you reduce your chances of coming into contact with a contagious illness, when you are surrounded by people in often crowded, enclosed spaces? How can you use personal protective equipment (PPE) available to the public to protect yourself? What can you do to reduce your odds of spreading the illness?	Community Health Representatives, and Any Health Care Provider Interested



inursaay
8/29/2024
10:00-11:00 am
Zoom
Registration
Link

Mask Wearing 101

Did you know that there are different, legitimate uses for each type of protective face mask?

During the pandemic, we would be told one week to wear a face mask, and then the next that there was no need to wear a mask, *unless* you were immunocompromised or lived with someone who was at high risk of severe illness, and then the next week we would be told to wear a mask, but then the following month that *no* mask was necessary. What we were not told, was *why* we should be doing these things, and why instructions would change week to week, and month to month.

This training covers the *why behind the "Mask Ask"*, the different types of masks (i.e. N95, KN95, cloth masks, surgical masks, etc.), and why some people should wear them and others shouldn't - there are actual, logical immune system-related reasons after all! It shall also cover what community levels of transmission are, and how those affect mask wearing guidance. Use examples shall be provided, along with an opportunity for questions.

Thursday 8/29/2024 11:30-12:30 pm <u>Zoom</u> <u>Registration</u> Link

Viruses: What's with all the Variants? – Part 2

This training builds off Part 1 of the training, providing a brief review on how viruses work and evolve, resulting in variants, that have the potential to become different strains of a virus. The training then explains how different variants affect vaccine efficacy and severity of illness, how researchers identify what variants are the most concerning for vaccine development for cold and flu seasons, and how the WHO does monitoring of different emerging viruses and variants.

For Providers, like Community Health Representatives, Nurses, Physicians, etc.; Community Members; and any Health Care Provider who provides health education to community members.

Nurses, Medical Assistants, etc.), who provide health education to community members

For Community

Representatives,

Members and Health

Care Providers (i.e. Community Health



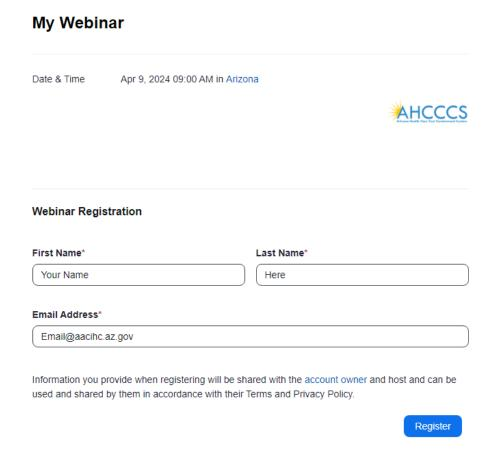
How to Use Zoom (Web-based Meeting Platform)

Registering for a Meeting

1. In the training schedule above, click on "Zoom Registration Link".



2. This will take you to a registration screen. Fill in the required information and click on "Register" as shown below.

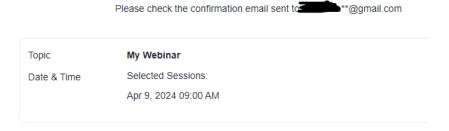


3. You will next see a confirmation screen and receive a confirmation email.





You have successfully registered

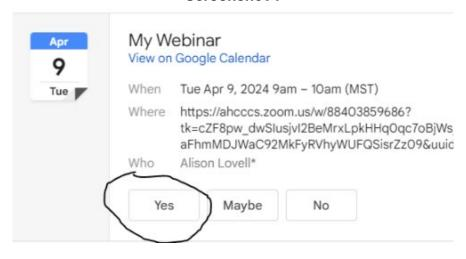


Didn't get an email? Click here to resend

IMPORTANT: Seeing this screen means you are *registered for the event, but it is NOT on your calendar.* This is the step that is most likely to be missed.

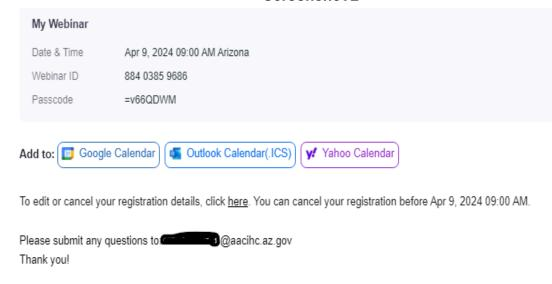
- In order to get this on your calendar, so you remember when the training occurs, check your email.
- The email should be from No-reply@zoom.us and you should check your spam folder. When you open your email, it will be a calendar invite for the date and time of the event.
- NOTE: This may look different for different people. You will need to either click on **YES** as shown below in screenshot 1, or click on the appropriate calendar logo (Google, Outlook or Yahoo) as shown in screenshot 2.

Screenshot 1





Screenshot 2

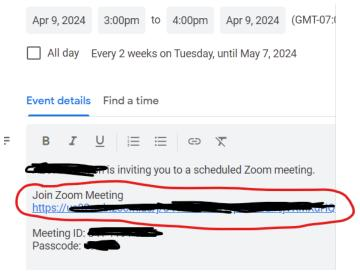


4. Once this is added to your calendar, you are all set to join the webinar.

Joining a Meeting

You can join a Zoom meeting either via the Zoom app, or direct from your browser.

- 1. When it is time for the training to start, go to your calendar and click on the **ZOOM** meeting invite.
 - This can be confusing in some calendars. For instance, Google Calendars will sometimes "add" a Google Meets meeting automatically to all calendar invites (depending on what your settings are). If you see a Google Meets invite on your AACIHC Training invite, do not join the Google Meets meeting. Instead, scroll down to the "Event details". The link should be in there. Click on this.



- 2. If the link does not open an app or web page immediately, you can copy and paste it into your browser and hit "Enter" to go to the link. You may need to do this, depending on your browser set up.
 - Pro Tip: You may want to download the Zoom Client App (free) if you are going to attend a lot of trainings.

Zoom Client App Path:

When you click on Launch Meeting, you may be prompted to allow it to open the app. Click "Okay" or "Yes" and it should open for you.

Web Browser Path:

Once you have opened the link or copied and pasted it into the web browser, it should look something like the below Screenshot. Click on "Launch Meeting".

Click Open Zoom Meetings on the dialog shown by your browser

If you don't see a dialog, click Launch Meeting below

By joining a meeting, you agree to our Terms of Service and Privacy Statement

Launch Meeting

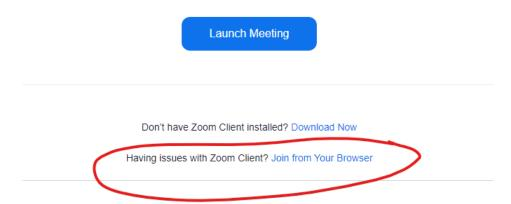
When you click on "Launch Meeting" it will either:

- a) Open up the Zoom App, or
- b) Give you a "Join from Your Browser Option".
 - To get this option, you typically have to refresh the webpage. It will then give you a new webpage, with a Zoom option that looks very similar to the first page (see below screenshot), but has an additional option of "Join from Your Browser" that was not previously there.
 - o If you do not have the Zoom app downloaded, or wish to join from your web browser, click on "Join from Your Browser" instead of "Launch Meeting". (Clicking on Launch Meeting will result in it trying to open the Zoom Client app.

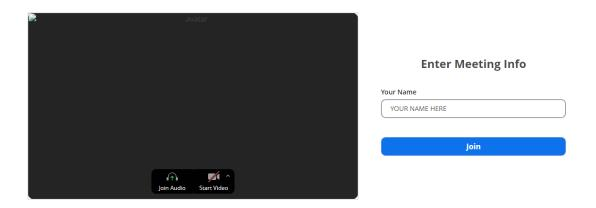
Click Open Zoom Meetings on the dialog shown by your browser

If you don't see a dialog, click Launch Meeting below

By joining a meeting, you agree to our Terms of Service and Privacy Statement



3. Once you click on this, it will open the Zoom page and will look something like the below screenshot. Put your screenname in and click on "Join".



If prompted to enter a password, please enter the password/passcode provided in your registration email.

Congratulations! You are now in the meeting!

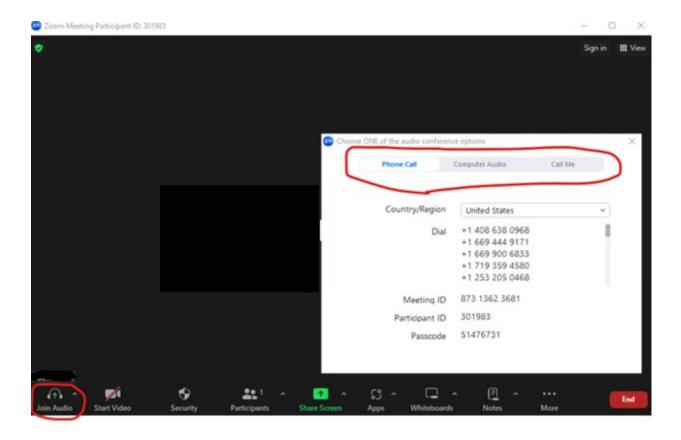
Audio Options

Whether you join via the web browser page or the Zoom Client App, you will need to select an audio option. Audio options may vary, based on how the host set the meeting up.

You will typically see the below audio options:

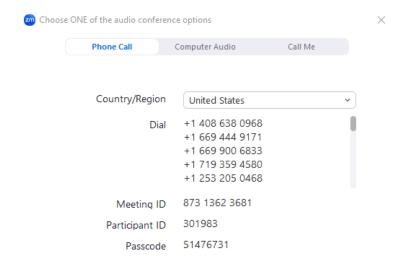
- Phone Call
- Computer Audio
- Call Me

The below screenshot shows the Zoom pop up box for audio options. If audio options do not appear, then you will need to take your mouse cursor and hover it over the bottom of the Zoom box. A bar should pop up, showing "Join Audio", "Start Video", etc. Click on "Join Audio" and the box should pop up with the options available.

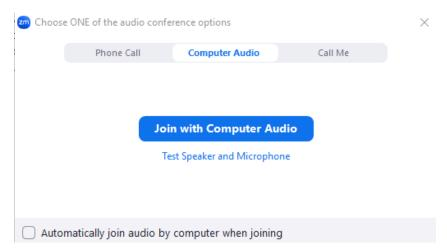


Phone Call: You click on "Phone Call" and then you will see a list of numbers and passcodes. You will need to manually dial one of the phone number options (there are multiple available). Then you will need to follow the prompts. You will need to enter in the Meeting ID, and *may* need to enter in a Participant ID and/or Passcode, depending on how the meeting was set up.

**** If you live in a rural area, or in an area prone to internet connectivity disruptions, then this is an excellent option to use. If you use this option, then if your internet goes out, you will still be able to hear the meeting on your phone. You can use *6 to mute and unmute yourself, even if the internet is out.



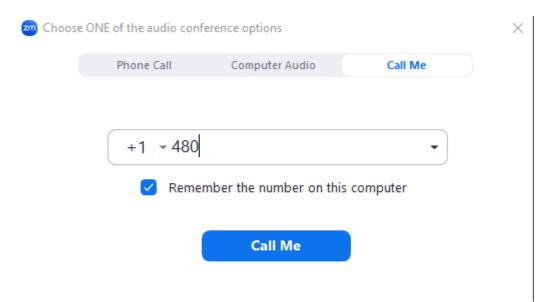
Computer Audio: You click on "Join with Computer Audio" and if your computer has a microphone and speaker, you will be able to hear the meeting. Please make sure to *mute yourself* on the bottom toolbar if you use computer audio.





Call Me: You may also use the "Call Me" option. If you select this option, enter your phone number in the empty box and include your area code. Please note, that you will need to make sure that if your phone is in Do Not Disturb mode, or if your phone is set up to deny all unknown callers, then the Zoom call might be sent straight to voice mail.

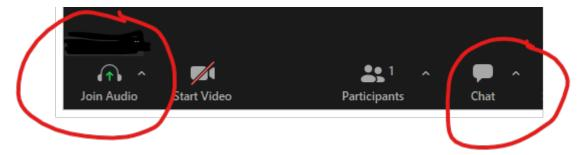
**** If you live in a rural area, or in an area prone to internet connectivity disruptions, then this is an excellent option to use. If you use this option, then if your internet goes out, you will still be able to hear the meeting on your phone. You can use *6 to mute and unmute yourself, even if the internet is out.



Pro Tip: If you have unreliable internet that is prone to going out, or if you have a lot of background noise at your home, chose the "Phone Call" option and dial in manually. This means that even if your computer glitches out or if you have an interruption internet service, that you will still be able to hear the presentation without interruption.

If Audio Drops...

If your audio drops out for any reason, you can click on "Join Audio" in the bottom tool bar and it will allow you to rejoin the audio. You can also use the "Chat" feature to ask questions.





CHR Program Questions

To request a 1:1 training to stand up Medicaid reimbursement with your specific agency, we recommend the following:

- 1. Attend the 1-part CHR Training Billing Series:
 - a. CHR Claim Form and Coding Basics
 - b. CHR Documentation Basics and Provider Registration
- 2. Email Alison Lovell at <u>alison.lovell@aacihc.az.gov</u> to request a 1:1 training. Please include the following in the email:
 - a. Dates that your team has attended the first two trainings (pre-requisites)
 - b. What phase model your program is using for billing phase 1 (billing under an existing provider type) or phase 2 (planning to register as the CH provider type and bill under your own provider type).
 - c. Has your team already billed for CHR services to Medicaid? Successfully or unsuccessfully?
 - d. Does your team have a professional biller/coder on staff?
 - e. In-person or virtual training preference?
 - f. Future dates that your team is available?